When does fading enhance perceptual category learning?

Harold Pashler University of California, San Diego Michael C. Mozer University of Colorado

Training that uses exaggerated versions of a stimulus discrimination ("fading") has sometimes been found to enhance category learning, mostly in studies involving animals and impaired populations. However, little is known about whether and when fading facilitates learning for typical individuals. This issue was explored in 7 experiments. In Experiments 1 and 2, observers discriminated stimuli based on a single sensory continuum (time duration and line length, respectively). Adaptive fading dramatically improved performance in training (unsurprisingly) but did not enhance learning as assessed in a final test. The same was true for nonadaptive linear fading (Experiment 3). However, when variation in length (predicting category membership) was embedded amongst other (category-irrelevant) variation, fading dramatically enhanced not only performance in training but also learning as assessed in a final test (Experiments 4 & 5). Fading also helped learners to acquire a color saturation discrimination amidst categoryirrelevant variation in hue and brightness, although this learning proved transitory after feedback was withdrawn (Experiment 7). Theoretical implications are discussed, and we argue that fading should have practical utility in naturalistic category learning tasks, which involve extremely high dimensional stimuli and many irrelevant dimensions.

While there is a large literature on the learning of perceptual categories by human beings, a majority of papers in this area have focused on the structure of categories and their mental representations, rather than the procedures used in training. Perhaps for this reason, while much has been learned about representations cognitive in category learning (e.g., Ashby & Maddox, 2005; Nosofsky, Palmeri, & McKinley 1994: Shepard, Hovland & Jenkins, 1961; Smith & Minda, 2002) less is known about the processes that establish these Another consequence, representations. perhaps, is that categorization research seems have had relatively little to translational impact on real-world training

procedures despite the fact that perceptual category learning is a vital aspect of many important real-world skills ranging from dermatology to mineralogy, from birdwatching to naval aviation.

The current paper explores an instructional procedure that enjoys a long history within the field of experimental psychology, and which is often discussed under the rubric of 'fading'. We use this term here to refer to the deliberate exaggeration of a perceptual distinction in order to help the learner to acquire the distinction (as mentioned below, the term also has another common meaning which is quite different). As we argue shortly, the literature provides little specific guidance about when fading is likely to help normal individuals learn, and when it is not. The present research explores this issue by fading with comparing а more straightforward training regimen using a variety of categorization tasks.

Correspondence should be addressed to Hal Pashler, Department of Psychology, University of California, San Diego 0109, La Jolla, California 92093-0109. Phone: 858-534-3974. Email: hpashler@ucsd.edu

Two Types of Fading

"Fading" is a term that has been within the learning-theory used and behavior-analysis literatures to refer to two quite different procedures for teaching discrimination tasks (encompassing what cognitive psychologists would call category learning tasks). In both types of fading highly salient cue procedures. a is introduced at the outset of training, making correct responding relatively easy. This cue is then gradually removed ("faded"), allowing the relevant stimulus property to acquire "control" over the response (i.e., to reliably elicit it). In one form of fading ("cross-dimensional fading"), the initial cue is a feature orthogonal to the discrimination the instructor seeks to teach. Thus. to teach someone to discriminate between two Turkish letters using cross-dimensional fading, one could start by making one of the letters red and the other green. After time, one could fade out these colors until the form discrimination came to control the response.

Cross-dimensional fading has sometimes been found effective in training animals (Doran & Holland, 1979; Terrace, 1963). It has also been extensively studied as a means of training retarded children (Jones & Eayrs, 1992). However, a rigorous study by Ploog and Williams (1995) with pigeons found that it was actually less effective than trial-and-error learning. As Ploog and Williams point out, this should perhaps not be altogether surprising, because cross-dimensional fading is identical to the associative blocking procedure, which is famous for slowing, rather than enhancing, associative learning (Kamin, 1969).

The second form of fading--which is the focus of the current article--works quite differently. This procedure, termed "transfer-along-a-continuum" fading by Ploog and Williams, was apparently first explored with animals by Lawrence (1952). In this procedure (which will be referred to henceforth simply as fading), the learner is exposed to exaggerated versions of the stimulus discrimination that must be Ploog and Williams (1995) mastered. found this form of fading highly advantageous in teaching pigeons a flickerrate discrimination. The birds were taught to peck in response to a flickering light (reinforced stimulus or S+) that flashed on and off, remaining on for 88 ms and off for 110 ms, and ignore a light (S-) that remained on for 88 msec and off for 88 msec. In the fading condition, the initial S+ involved a more extreme difference (88 msec and 1770 msec, respectively); this difference was then reduced over the course of training. Fading produced much more rapid learning than a trial-and-error procedure in which flicker rate was not changed over the course of training. Working with the octopus, Sutherland, Mackintosh, and Mackintosh (1963) found similar results.

Turning to studies involving human beings, there are some hints in the literature that fading can be helpful. The most systematic body of favorable evidence comes from research by Jamieson and his colleagues in the field of audiology (Jamieson & Morosan, 1989; Jamieson & Rvachew, 1992). Their primary focus was on methods of teaching native speakers of French the voiced/voiceless "th" distinction ("theta" vs. "the"), which is critical in comprehending English but notoriously difficult for francophones to master. Jamieson and colleagues found that a fading procedure using synthetic speech sounds that exaggerated the underlying formant differences greatly facilitated francophones' acquisition of this distinction (see also Temple et al., 2003). However, more recent studies of fading in teaching speech contrasts did not find very large benefits of fading when feedback was provided, although in the presence of feedback, the fading group did generally show somewhat faster learning

(McClelland, Fiez, & McCandliss, 2002; McCandliss, Fiez, Protopapas, Conway, & McClelland, 2002). There is also a substantial literature demonstrating benefits of fading in training of mentally retarded children (e.g., Strand and Morris, 1986). Further afield, Ahissar and Hochtein (1997) found that pre-exposing people to a display for a considerable period of time enhanced their subsequent learning from very brief masked presentations.

Current Research

The goal of the present research is to examine the relative effectiveness of fading in several different situations that have not. to our knowledge. been contrasted. All our experiments involve training with feedback using normal adult The first three experiments learners. compare a Fading condition with a Difficult control condition using category-critical dimensions that the subjects are well familiar with (namely, temporal duration and line length), and informing the subjects about what dimension they should be focusing upon. The tasks required learning relatively fine perceptual discriminations, presumably meaning that perceptual noise is a main aspect of what makes the tasks difficult. In the first two experiments, fading was accomplished using a staircase algorithm which adjusted difficulty to keep the task relatively easy for subjects, while the third experiment started with a very easy discrimination and increased the difficulty according to a fixed schedule that operated without regard to the learner's successes or failures. After that, we present experiments in which, in addition to a category-relevant dimension, the stimuli also contain variation on category-irrelevant dimensions.

As will be argued in the General Discussion, the efficacy of fading has substantial theoretical interest as well as a great deal of practical interest. Fading greatly reduces the number of errors made in training, and for this reason examining its effects may help in assessing the validity of error-correction models that propose that representations of category structure are modified only after errors. The efficacy of fading may also shed light on computational models according to which category members lying close to the decision boundary constrain the learner's internal representation of the boundary. Finally, as we will see in the General Discussion, it may also shed light on the role of attention in perceptual category learning.

Experiment 1: Auditory Duration Discrimination

In Experiment 1, subjects learned to distinguish "long" durations (greater than 500 ms) from "short" durations (less than 500 ms). All subjects performed 12 training blocks followed by four test blocks; each block consisted of 40 trials. In the Fading Condition, the long and short durations began at values selected to be easily distinguished (600 vs. 400 ms, respectively) and the difference was adjusted after every trial using a staircase algorithm that high level of subject maintained а performance. In the Difficult Condition, the durations were 530 and 470, respectively. These same values were used in the test for all subjects.

Methods

Participants and Design

Subjects were 84 undergraduate students at the University of California, San Diego, participating in a lab experiment for course credit.

Design

Subjects were randomly assigned to the Fading Condition or the Difficult Condition (between subject design).

Stimuli

The stimulus on each trial was a 600-hz tone played through loudspeakers that varied from trial to trial only in its duration

Procedure

Subjects were told "This is an experiment on the perception of brief time intervals. On every trial, you will hear a The duration of the tone will be tone. approximately one-half second. But sometimes it will be a little longer than .5 sometimes it will be a little shorter than .5 seconds-this makes it a 'short tone'. Your job is simply to try to decide if you heard a short tone or a long tone on each trial, and respond accordingly. " Subjects took as long as they wanted to respond, and they were also advised that the difficulty of the task (proximity to the 500 msec boundary) might vary.

There were 12 blocks of 40 training trials followed by 4 blocks of 40 test trials. On each trial, a fixation cross appeared for 500 ms, followed by a blank period of 500 ms, followed by the playing of the tone. The subject responded by pressing the N or M keys for short and long duration, respectively. After the subject responded, feedback was provided (a display of "Correct" or "Error" on the screen for 1000 msec), followed by a 1500 msec pause before the fixation cross for the next trial.

For subjects in the Difficult Condition, the time durations used were 530 and 470 msec throughout both the Training and Test Phases of the experiment. For subjects in the Fading Condition, the time durations were adjusted from their starting point of 600 and 400 respectively. using a msec. staircase When the subject made a algorithm. mistake, the gap between the long and short durations was expanded by 20 msec; when the subject made correct responses on three consecutive trials, the gap was contracted by 20 msec with the constraint that the gap could not get any smaller than that used in the Difficult Condition. Before the final test, subjects were told "In the final set of four blocks, there will be no feedback after each trial. Please continue to do your very best." The final test used the 470/530 distinction for all subjects.

Results and Discussion

Sixteen participants failed to complete the study within the one hour time period during which they were available for testing, and their partial data were not included in the final analysis. Figure 1. Top Panel shows the mean gap between the long and short durations as a function of training block for the two conditions. The Difficult Condition intervals remained at their preset values throughout training, while the differences in the Fading Condition tended on average to decline over the first half of training, followed by what appears to be a rough plateau.

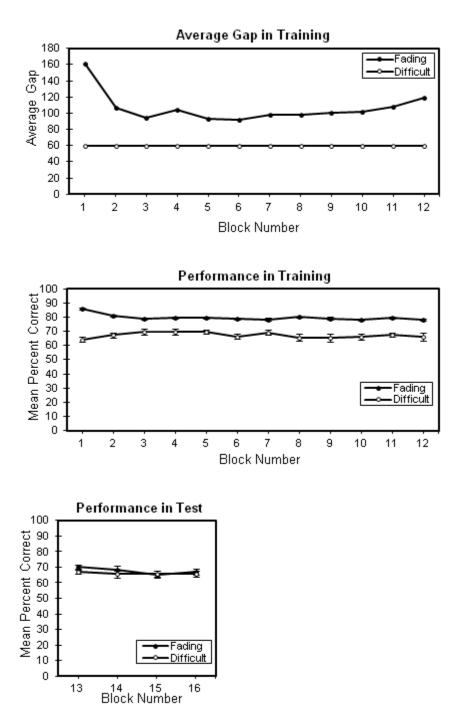


Figure 1. Results of Experiment 1. Top Panel: average gap in milliseconds as a function of block and condition (gap is fixed at 60 for the Difficult condition, whereas it starts at 200 and is adjusted adaptively for the Fading condition). Middle Panel: average percent correct for the two groups during the 12 training blocks. Bottom Panel: average percent correct for the two groups during the same gaps as the Difficult condition).

The middle panel of Figure 1 shows average accuracy over the training blocks for the two conditions. As expected from the nature of the staircase algorithm, accuracy stays close to 80% in the Fading Condition. The lower panel shows performance on the final four test blocks. Overall performance was 67.8% in the fading condition and 66.1% in the difficult condition; the 1.7% difference was not significant, t(66) = 0.82, p = 0.41, d = .20. The 95% confidence interval on the 1.7% difference ranged from -2.5 to 6.0.

Experiment 2: Line Length Discrimination

Experiment 2 used the same design as that used in the previous experiment, except that the discrimination involved the length of lines. All aspects of the Method were the same as in Experiment 1 except as noted below.

Methods

Twenty-eight subjects from the same population participated in the experiment. The stimuli on each trial were vertical lines 5 pixels in width. In the Difficult Condition, subjects saw either a long or a short line (104 or 96 pixels long, respectively--the same values used in the Test). In the Fading Condition, the two lengths were initially set to 120 and 80 pixels, respectively, and adjusted using the staircase algorithm. In the final test, the difficult values were used for all subjects. The position of lines on the screen was randomly jittered from trial to trial so that subjects would need to assess length rather than position of the endpoint of the lines.

Results and Discussion

Figure 2, Top Panel shows the Line Length values used in training, and Figure 1, Middle Panel shows mean performance in training. In training, the Fading condition did somewhat better on average (86% for Fading versus 83% for Difficult). This trend was not significant, however, t=1.6, p=.12, d=.62. However, in the final test (Figure 1, Bottom Panel), the Fading condition was outperformed by the Difficult condition, though the 3.2% difference was not significant, t(25) = -1.23, p=.23, d = -. 47, (confidence interval -8.62 to 2.17).

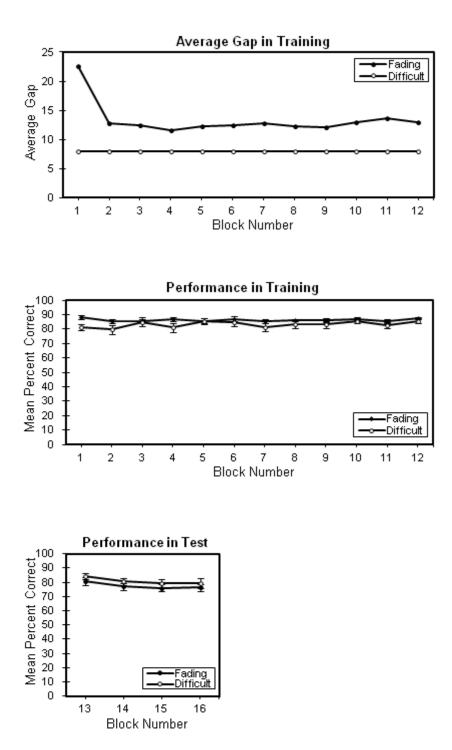


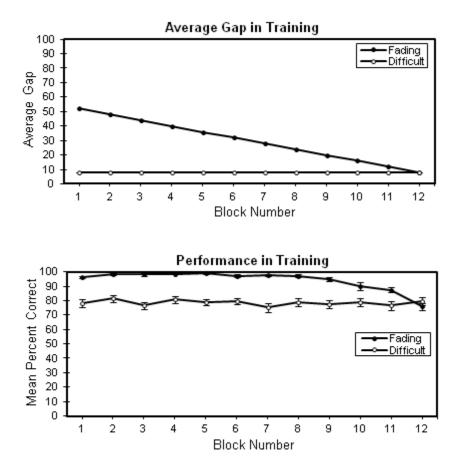
Figure 2. Results of Experiment 2. Top Panel: average gap in pixels as a function of block and condition (gap is fixed at 8 for the Difficult condition, whereas it starts at 40 and is adjusted adaptively for the Fading condition). Middle Panel: average percent correct for the two groups during the 12 training blocks. Bottom Panel: average percent correct for the two groups during the same gaps as the Difficult condition).

Experiment 3: Linear Fading

Is the failure to find a substantial benefit of fading due to the use of a staircase algorithm to control stimulus differences? One consequence of the staircase algorithm is that for the average subject, the gaps between stimuli never reach the same difficulty level as that used in test (although for some individual subjects, they did.) One might surmise that for this reason, this adaptive form of fading might not work best. Experiment 3 used the same task as Experiment 2, but here the Fading group experienced a predetermined schedule for reducing the length difference over time: the difference began at 52 and was reduced by 4 pixels every block, ending up with a block of practice at 8 (the same degree of difference used in test, and in the Difficult Condition throughout training).

Results and Discussion

Thirty-four subjects from the same population participated in the experiment. The Top Panel of Figure 3 shows the Line Length values used in training, and the Middle Panel shows average performance during training.



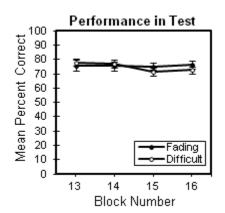


Figure 3. Results of Experiment 3. Top Panel: average gap in pixels as a function of block and condition (gap is fixed at 60 for the Difficult condition, whereas it started at 52 and was adjusted linearly for the Fading condition). Middle Panel: average percent correct for the two groups during the 12 training blocks. Bottom Panel: average percent correct for the two groups during the same gaps as the Difficult condition).


As expected, the Fading group outperformed the Difficult group, although the difference disappeared in the final blocks of training when the two conditions converged. However, in the final test (Top Panel), the Fading group performed comparably (75.8%) to the Difficult group (74.9%), t(32) = 0.28, p = 0.78, d = .10. Again there was a minor difference in degree of learning seen for the Fading group, but the difference (0.96%) is fairly minor (confidence interval -5.89 to 7.80).

Experiment 4: Length Embedded in Noise Dimensions

The results thus far show that Fading produces major enhancements in performance during training--as expected since it makes the discrimination easier. However these changes in performance have not been associated with any enhancement of learning, as assessed in the final difficult test. In the next experiment, the task involved the same length discrimination that was used in Experiment 2, but the stimuli varied on multiple additional dimensions, all of which were category irrelevant.

Method

Subjects were told that they would learn to distinguish "New World Demons" from "Old World Demons" (see Figure 4).



Difficult Training Condition (& Test)

Fading Condition

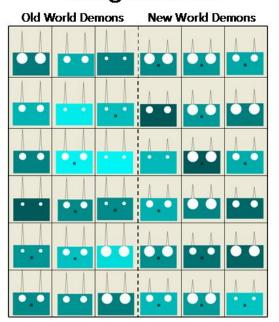


Figure 4 Examples of stimuli used in Experiment 4. Top Panel shows stimuli from Difficult Condition. Bottom Panel shows stimuli from Fading Condition (initial value). Horn height is the relevant dimension, but brightness, hue, eye size, and nose presence all vary.

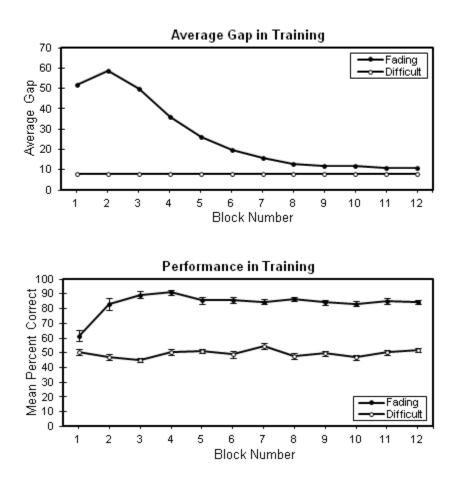
The "demons" varied in four dimensions: horn height, eye diameter, lightness of the head, and presence of a "nose". Horn height was the only dimension that predicted category membership, and the distribution of horn height values in this experiment exactly tracked (on average) the distribution of line lengths used in

Experiment 2. The values on the other 3 dimensions were drawn (randomly and independently on each trial) from either a distribution uniform (eye diameter. lightness of the head) or by a coinflip (presence of a nose) without regard to whether the Demon was Old World or New World. Thus, the variation in horn height--- the sole predictor of category membership---was embedded in variability on three nonpredictive dimensions. Subjects saw 480 individually-created demons in training, and 160 in the test.

Results

Thirty-five subjects from the same population participated in the experiment.

The Top Panel of Figure 5 shows the Horn Height values used in training, and the Middle Panel shows average performance during training. The Difficult Group showed scarcely any learning whatsoever. By contrast, the Fading group performed quite well (averaging 86.1% from blocks 3-12). In the final test (Top Panel), the Fading group maintained its superiority, performing at 69.0%, as compared to 49.0% for the Difficult group t(33) = 7.72, p<001, d = 2.58.



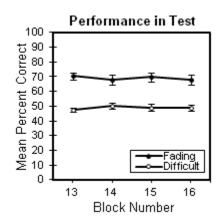


Figure 5. Results of Experiment 4. Top Panel: average Horn Height gap in pixels as a function of block and condition in a "demon categorization" task with demons that varied in horn height and four other dimensions. Middle Panel: average percent correct for the two groups during the 12 training blocks. Bottom Panel: average percent correct for the two groups during the same gaps as the Difficult condition).

Discussion

The benefit of Fading seen in the final test averaged 20.1%, an order of magnitude larger than the largest fading advantage seen in any of the first three experiments (1.75% in Experiment 1).

Experiment 5: Expanding the Length Difference

Experiment 4 showed a dramatic benefit of Fading training when the learner was confronted with a task requiring the identification of the relevant dimension from among a number of varying (and askirrelevant) dimensions. However, the Difficult group appears to have learned virtually nothing in Experiment 4, perhaps making the advantage of the Fading group arguably less meaningful. To see if the advantage of Fading remains when the discrimination task confronting the Difficult group in training (and both groups in test) is one that can be acquired to some degree, we increased by a factor of 2.5 the discrimination difference used in the Difficult training (as usual, the same values as in the Difficult condition were used in the final test for all subjects). The methods followed Experiment 4 except as noted.

Method

Thirty-six subjects participated. For the Difficult group (and in the final test for all subjects) horn heights were 90 and 110 pixels for Old World and New World Demons, respectively. The starting values for the Fading group was as in Experiment 4.

Results

Two subjects did not complete the study within the hour timeframe and 1 subject did not follow instructions (he left experimental booth three the on occasions, asking questions focused on personal difficulties he was having which were unrelated to the study.) Removing these subjects left 33 participants in the experiment. The Top Panel of Figure 6 shows the Horn Height values used in training, and the Middle Panel shows average performance during training. The Difficult Group showed substantial learning, with performance averaging 61.8% over the second half of the training phase. By contrast, the Fading group performed even better than in Experiment 4 (averaging 98.1% in the second half). In the final test (Top Panel), the Fading maintained superiority, aroup its performing at 97.8%, as compared to 67.1% for the Difficult group, t(31) = 5.52, p < .001, d = 1.95.

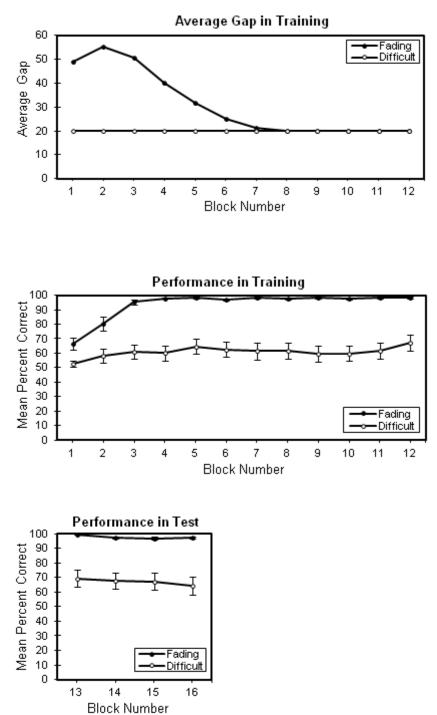


Figure 6. Results of Experiment 5 (similar to Experiment 4 but with greater difference on the relevant dimension of horn height). Average Horn Height gap (Top Panel), performance in training (Middle Panel) and test (Bottom Panel).

Discussion

Although both groups showed learning in this experiment, the Fading group showed an even larger benefit (30.6%) than in the previous study (confidence interval 18.3 to 42.5).

Experiment 6: Erasing the Fading Advantage through Verbal Instructions

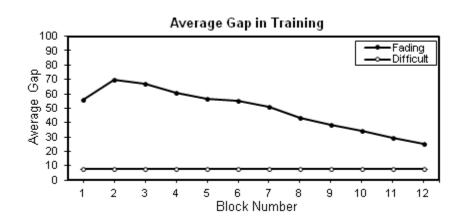
The preceding two experiments showed dramatic benefits of fading in the context of a trial-and-error learning task in which the learner had to figure out what dimension was relevant. If it is indeed this opacity that produced the fading advantage-rather than, say, the variability across dimensions per se-we should expect that the advantage could be eliminated by telling all learners what dimension was relevant. The current study followed the methods of Experiment 4, except as noted.

Method

Thirty-four subjects participated. After the subject had completed block 6 (the halfway point in training), all subjects, regardless of condition, were told through a message presented on the computer screen "Be advised: The key difference between Old World and New World Demons relates to the height of the horns. There are other dimensions on which the stimuli vary randomly, but horn height is the one that helps distinguishing Old versus New World." Subjects had to affirm "I understand that horn height is the only dimension that distinguishes Old World and New World demons." before proceeding.

Results

The Top Panel of Figure 7 shows the Horn Height values used in training, and the Middle Panel shows average performance during training (with an arrow indicating the point at which the special instruction was provided to both groups). As in Experiment 4, the Difficult Group showed no detectable learning in the first portion of training (averaging 49.5% for blocks 1 to 6). However, after the displayed, message was this group showed immediate an jump in performance. Interestingly, so did the Fading Group. In the final test (Bottom Panel), the Fading group performed worse at 69.5%, compared to 75.1% for the Difficult group, a nonsignificant difference t=1.04, p=, 31, d = -.36.



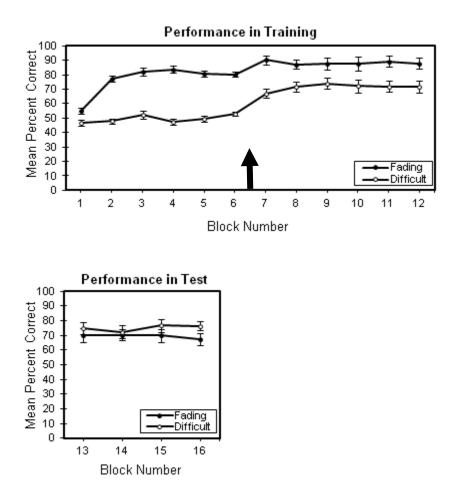


Figure 7. Results of Experiment 6 (like Experiment 4 but with explicit cuing of relevant dimension, provided between blocks 6 and 7 (marked by arrow). Average Horn Height gap (Top Panel), performance in training (Middle Panel) and test (Bottom Panel). Cuing benefits both groups in training, reversing the fading advantage seen in test.

Discussion

The results are consistent with the idea that the increase in learning due to the fading condition which was seen in Experiments 4 and 5 reflected a conscious discovery of the predictive relationship by this group. The explicit coaching provided here yields an immediate advantage to both groups, leaving no residual learning advantage for the Fading condition.

Experiment 7: Fading with a Hard-to-Verbalize Dimension

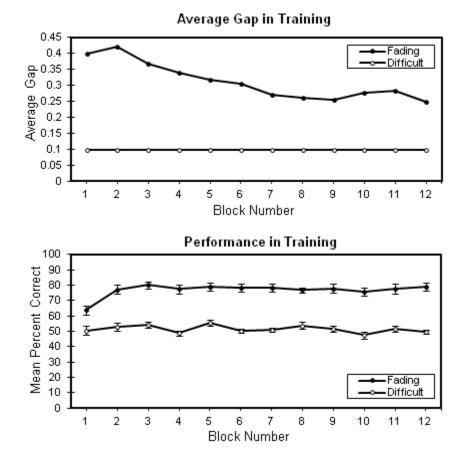
We have seen that fading can help the learner to discover discrete and simple and easily verbalized predictors of category membership which are obscured by the presence of variation in other dimensions that are not related to category membership. What would happen if the subject must learn about a predictor which is not so easily verbally labeled? To explore this issue, we used stimuli that varied in hue, saturation, and brightness. only saturation with determinina membership. category Learners were advised merely that "color" was the relevant dimension.

Method

The task again involved sorting demons which varied in hue, brightness, and saturation (the demons had fixed values of eye height and horn height, and they always had noses). Participants were told: "...the difference between Old World and New World depends upon something about the color of the demon. However, it is not a simple rule like 'Old World are red' or anything like that." Hue values were chosen uniformly over the entire range (0-1) and brightness values were chosen from the range between 0.5 and 0.9 on a 0-1 scale. In the Difficult Group training, and in the final test, the saturation values were .55 for Old World Demons and .45 for New World Demon on a 0-1 scale. For the Fading Condition, the saturation values began at .65 and .35 (a 2X streching of the saturation range) and were adjusted by .01 using the staircase algorithm used in prior experiments. All color values were represented in Matlab's HSB color space, and Matlab was used to convert from HSB to RGB values.

Results and Discussion

The Top Panel of Figure 8 shows the saturation difference between Old and New World Demons used in training, and the Middle Panel shows average performance during the training phase. The Difficult Group showed no detectable learning (averaging 50.8% for blocks 7 to The Fading Group, on the other 12). hand, reached 77.4% for blocks 7 to 12. In the final test (Bottom Panel), the Fading group performed better (60.9%) than the Difficult group (51.0%), a significant difference, t = 4.34, p< .001, d = 1.64. During the test, the Fading Group appeared to lose some of its gains (averaging 68.2% in block 13 falling to 57.1% in block 16, a significant drop, t=3.5. p<.005.)



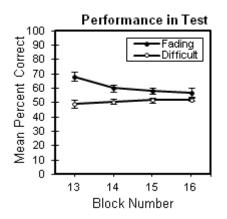


Figure 8. Results of Experiment 7. Average gap in hue (Top Panel), performance in training (Middle Panel) and test (Bottom Panel) for a color-based "demon categorization" task in which the relevant variable is saturation, with task-irrelevant variation in hue and brightness. Here too, fading proved beneficial, although the gains appeared to diminish during the (feedback-free) test trials.

Discussion

Here in a task requiring people to acquire a subtle discrimination based on a relatively unfamiliar and hard-to-verbalize aspect of color, fading again enhanced learning. (In a follow-up study, we allowed saturation to vary as in the current experiment, but with hue and brightness values fixed throughout for a given subiect. To our surprise, the Difficult Group still showed almost no learning in that experiment. The advantage of fading was again confirmed in the final test, albeit apparently somewhat smaller in magnitude.)

As in Experiments 4 and 5, the color stimuli used in this Experiment were multidimensional, and the learner's task was not only to identify a category boundary along one dimension, but to identify the relevant dimension. From a generative perspective, the color stimuli are three dimensional, but there are not only multiple potential encodings of these three dimensions-HSB, RGB, LMS, etc.-but there are many potential verbal dimensions that might be used for color classification (pastel, neon, typical car etc.). colors, From the subject's perspective, the task in this Experiment may have involved selection from a very high, redundant space of possible encodings to identify the critical dimension.

General Discussion

The research described here was motivated by the observation that although fading has been extensively used over the years with some success in training animals and impaired human populations, little is known of when it is and is not effective in enhancing perceptual category learning for typical adults. The results can be fairly easily summarized: "stretching" the critical distinction does not seem to help in the acquisition of a difficult discrimination that relies upon a simple perceptual dimension that can be (and is) well specified to the learner. (Naturally, we cannot rule out the possibility that some different form of fading than either of the types examined here might provide big advantages in unidimensional discriminations. For example, it might be interesting to examine an adaptive fading which ends with several blocks of training at the difficult level used in test.)

However, where fading did prove extremely helpful in our experiments was when the dimension is not specified in advance, and category-relevant variation is accompanied by category-irrelevant variation on other "noise" dimensions. Moreover, fading also proved helpful when the discrimination relied upon a feature that is not easily verbalized (color saturation). One rather natural suggestion would be that fading may be helping the achieve more effective learner а selection of the relevant attentional (see Kruschke, 2005, for dimension discussion of attention and category learning.) This interpretation seems consistent with the fact that when a verbal specification of the relevant dimension was provided partway through training on a multidimensional stimulus (Experiment 6), the benefit of fading was augmented for the remainder of the training session but eliminated within the test.

Theoretical Implications

There has been one interesting theoretical effort to develop a Hebbian learning account of why fading might be useful for the special case in which the learner has been extensively pre-trained in one classification boundary and now seeks to relearn a different boundary which reclassifies familiar stimuli--as happens for example when native Japanese speakers attempt to master the [r]-[I] phonemic distinction. McClelland, Thomas, McCandliss, & Fiez (1999) offered a Hebbian account--basically suggesting that a deeply ingrained percept (e.g., a sound category in one's native language) can function as an "attractor" which interferes with the ability to perceive distinctions lying within the boundaries of the familiar category. McCandliss et al (2002) compared the effects of multiple training sessions conducted using an adaptive training (fading) procedure versus a fixed training procedure for

training this category to Japanese natives. When feedback was provided, the training enhanced adaptive learning somewhat more than the fixed training procedure. (Without feedback, neither procedure was particularly effective.) On the other hand, three days of training produced considerable learning even in the fixed training procedure, which the authors acknowledged to be something of a challenge for their model (see also McClelland et al., 2002).

Obviously, the situation of the native speaker of Japanese trying to acquire a phonological distinction not present in their native language may differ in important ways from any of the cases studied in the current study. While some involved of our tasks difficult discriminations obscured by noise, none of them seem to involve the presence of dramatic potential negative transfer which occurs in the phonemic training case, where the learner has already had a vast number of experiences with applying a different decision boundary to the very same stimuli.

many According to influential theoretical analyses, human category learning is completely or mostly driven by the making and detection of errors (e.g., Gluck & Bower, 1988; Kruschke, 1992; Nosofsky, Palmeri, & McKinley, 1994). According to this analysis, when the learner classifies an object and gets feedback saying that the judgment was wrong, mental representations of the category are modified. On the other hand, when no error takes place, category representations generally are left From this perspective, one unmodified. would expect that fading-seeks to minimize errors-would not be a very helpful training procedure.

Essentially the same prediction arises from the more abstract perspective of computational theories in the field of machine learning. Consider *n* dimensional

training stimuli as points in an ndimensional space. The goal of learning is to discover the decision boundary that separates examples of one category from examples of the other category. Different types of machine-learning classifiers make different assumptions about the shape of the decision boundary. The simplest decision boundary is a hyperplane (or line in 2D) that cuts the input space in half, and such a boundary is achieved by a linear classifier. Regardless of the form of the classifier, the examples close to the category boundary provide the strongest constraint on the boundary. Thus, the early examples of Difficult Training are more useful to the learner than the early examples of Fading due to their proximity to the category boundary. For this reason, traditional linear classifiers tend to work better when trained on difficult stimuli. The same is even more dramatically true for the sophisticated modern classification algorithms widely used in computer applications, such as Support Vector Machines (Vapnik, 1995). SVMs are explicitly adjusted on the basis of the "marginal examples" found to lie on or near the classification boundary. The Fading intervention reduces both the nearboundary density and number of the cases presented near the margin.

Α recent analysis based on computational learning theory (Khan, Zhu, & Mutlu, 2011) offers an alternative framework for understanding the benefit to a learner of a particular sequence of training examples. The analysis assumes that the learner is theoretically optimal, meaning that they make the best possible use of examples they're provided to home in on the category boundary. The analysis assumes the decision further that boundary is a hyperplane aligned with all axes of the stimulus space but one. That is, the decision boundary can be cast as a threshold on a single dimension of possibly multidimensional stimuli (e.g.,

"line segments longer than 3 cm"). Thus, learner's task involves identifying the relevant stimulus dimension and then determining the threshold value on that dimension. Khan et al.'s analysis indicates that if the stimulus space is one dimensional-and therefore that there is no need to determine which dimension is relevant-the should teacher select examples just below and just above the threshold, allowing the optimal learner to discover the category boundary with just two examples. However, if the stimulus space is *n* dimensional, the situation is quite different because the learner's first goal is to determine which dimension is relevant.

Kahn et al.'s mathematical analysis is based on the notion of a hypothesis *space*—a set of candidate hypotheses that the learner has not ruled out. Each hypothesis represents one possible category definition and is of the form, "The relevant dimension is d and the threshold on dimension *d* for category membership is θ ." The theoretically optimum learner rules out all hypotheses that are inconsistent with the examples it has been shown. For example, if the learner is shown a demon with a 4 cm horn and told that it is an old world demon, then the learner can eliminate the hypothesis that "the relevant dimension is horn length and any horn length greater than 5 cm is an old world demon." If the plausibility of a dimension is related to the number of remaining hypotheses based on that dimension, then in order to boost the plausibility of the true relevant dimension (e.g., horn height), the teacher should choose initial training examples that are as far from the decision boundary as possible. because these examples preserve the largest number of true hypotheses the relevant on dimension. Because feature values on the other dimensions are assumed to be chosen randomly, hypotheses pertaining to these dimensions will be efficiently ruled out, leaving only hypotheses pertaining to the relevant dimension. Once the relevant dimension has been determined, then clearly the examples should be chosen as close to the boundary as possible. The transition from determining which dimension is relevant to determining the boundary on that dimension yields a fading schedule. Through a formal framework of risk minimization, Kahn et al. can quantitatively specify the optimal fading schedule. The fading rate depends on the effective stimulus dimensionality, with faster fading being optimal the lower the dimensionality.

Although Kahn et al.'s analysis is premised on an optimal learner—a learner with unlimited memory and processing power-the result is qualitatively the same limited resource learners for (Zhu. personal communication). Kahn et al.'s analysis is not cast in terms of selective attention, but one might consider the amount of attention drawn to a dimension as being proportional to the number of remaining hypotheses on that dimension. In this view, the benefit of fading is to drive the learner's attention to the relevant dimension as irrelevant dimensions are gradually eliminated due to inconsistencies with the examples presented. Sequence effects have also been observed in unsupervised learning (Clapper & Bower, 2002), which have been argued to arise from the build up of expectations when runs of similar (same category) items are presented in sequence. It would be intriguing to develop a unified theory that covers both supervised learning tasks (as described in this article) and unsupervised tasks.

Other accounts of the fading advantage also deserve consideration. One such account is an alternative analysis of how attention is drawn to the relevant dimension. Selective attention to a dimension may be based on the sheer amount of variability present along this dimension. On this account, it is not the distance between examples on the relevant dimensions that helps, but rather is just the magnitude of the variation on that dimension. This might be expected to occur if, for example, learners search for the relevant dimension by starting with dimensions showing the most salient This account makes variation. an interesting prediction which can be tested in future research: increasing variability within an irrelevant dimension should produce a very marked interference with learning.

Another account, which strikes the authors as perhaps the most plausible of any discussed here, is that stretching the relevant dimension promotes identification of the relevant dimension because the learner is in fact computing a noisy correlation between category membership and dimension value for all of the dimensions in parallel. (Although it is simplest to imagine this unfolding in parallel across dimensions, certain forms of sequential correlation models could also explain the data, e.g., suppose people proceed one dimension at a time, computing a rough estimate of the correlation between that dimension and the category label, proceeding on to the next dimension if the observed correlation does not exceed a very high threshold ("if there is an obvious correlation between the feature and the category label, continue to investigate this dimension-otherwise, check another dimension".) For such a process, fading would have the effect of prioritizing the relevant dimension, enhancing both thus performance during training and also learning as seen on a later test. It seems possible that detailed examination of the data could distinguish the parallel and sequential models.

In the discussion above, in speaking of a "noisy" computation of

correlation we mean that observations are misencoded or misremembered: alternatively, dimension values may be perturbed by noise or category labels may be occasionally flipped. The reason it is critical to assume that the calculation is noisy in some way is because if the calculation were accurate and free of random noise, the stretched case would correlation the actually vield same coefficient as the unstretched case (because stretching is а linear that leaves transformation correlation values unchanged.) To put the point in crude terms, it is only if people are doing a "bad job" of correlating values on each dimension with category membership that it should help in any way to stretch the values on the relevant dimensions: if they were doing a perfect job of computing this correlation, the relevant dimension would emerge just as fast without the stretching. It will be interesting in subsequent work to see if it is possible to distinguish between this account and the alternative ones mentioned above. The focus in the current paper is on overall levels of performance in training, but the results also point to the likely promise of more fine-grained analysis of trial-by-trial data to shed new light on basic mechanistic questions surrounding perceptual category learning.

Practical Implications

Besides the intriguing theoretical possibilities just described, the current results also offer some guidance for development of training strategies with difficult discriminations that arise in real world settings. It seems likely that the discriminations that provide a training challenge in fields from dermatology to radiology to bird-watching are usually ones that involve learning to utilize cues that are probabilistic and not easily verbalized. Indeed, for many, the feature dimensions that help separate the different

experts. Assuming that is the case, the current results offer bits of both discouragement and encouragement regarding the potential for using fading to enhance training. On the one hand, the fact that naturalistic tasks involve hard-toverbalize dimensions (similar in that regard to the color saturation dimension used in Experiment 7) is encouraging for the application of fading. Further, in contrast to laboratory tasks which utilize dimensional relativelv low stimuli, naturalistic tasks involve stimuli that might potentially be encoded in very high dimensional spaces, and identifying the relevant dimension(s) will increase in difficulty with the number of dimensions. On the other hand, the fact that the structure of the stimuli is not generally well understood in practical domains raises the practical question of whether it would really be possible to generate "stretched" examples to use in training. (The fact that fading has been applied to speech stimuli may reflect the fact that this case is unusual in that speech-critical acoustic features are often both impossible to verbalize but very well understood and able to be incorporated into artificial stimuli.)

categories are not well described, even by

The lack of full understanding of the generative process that produces different categories of natural stimuli is not necessarily a fatal problem, however. One potential strategy would be to use classification accuracy of a panel of human judges (who possess at least some competence in the relevant discrimination task) to rank the training stimuli in difficulty. Then, instead of constructing artificial stimuli with stretched differences. intercategory one could simply identify whichever natural stimuli are most easily classified by the panel. These, in turn, could be used early in training. Obviously, the current findings do not guarantee that this form of fading

will necessarily be effective in training natural stimuli, but the current findings are consistent with the notion that this approach will succeed. We are currently examining this question using several different categories of natural stimuli. Relatedly, an intriguing recent study by Love and Giguere (2011) tried a strategy of "idealizing" training, in which they deleted the members of each category that lay on the "wrong" side of the decision boundary that most readily separated the stimuli. This proved quite useful.

The present experiments explored what seemed like the natural starting point for research in this area, comparing two extreme training regimens (training with stretched stimuli versus training with the most difficult stimuli). Given the observed benefit of fading, it is worth examining whether the details of the fading schedule matter, either the level of performance that should be maintained during training, or whether it might be better to fade on a fixed, performance independent schedule. Further, it seems possible that the most effective training procedure might actually involve a blend of fading and difficult training. For example, one could use intermittent presentation of stretched stimuli while concentrating most of the learner's efforts in training on the difficult stimuli. It seems possible that the former might aid in periodically reinstating attention to dimensions if that is lost from time to time, while the latter might be most useful in allowing the learner to determine decision boundaries and retain these in memory.

Author Note

Harold Pashler, Department of Psychology, University of California, San Diego. Michael C. Mozer, Department of Computer Science, University of Colorado, Boulder, CO.

This work was supported by a MURI award from the Office of Naval Research (25684A), by grants from the Institute of Education Sciences (Grant R305B070537 to H. Pashler), NSF (Grant SBE-0542013, G.W. Cottrell, PI), and а collaborative activity award to H. Pashler from the J.S. McDonnell Foundation. We thank Joshua Martinez and Stephanie Ho for programming assistance, Michael Guo for assistance with data analysis, and Noriko Coburn for overseeing data collection and assisting with data analysis and with the preparation of this manuscript.

References

- Ahissar, M., & Hochstein, S. (1997). Task difficulty and the specificity of perceptual learning. *Nature, 287,* 401-406.
- Ashby, F. G., & Maddox, W. T. (2005). Human category learning. Annual Review of Psychology, 56, 149-178.
- Clapper, J. P., & Bower, G. H. (2002). Adaptive categorization in unsupervised learning. *Journal of Experimental Psychology:*

Learning, Memory, and Cognition, 28, Sep 2002, 908-923.

- Doran, J., and Holland, J. G. (1979). Control by stimulus features during fading. *Journal of the Experimental Analysis of Behavior*, <u>31</u>, 177-187.
- Gluck, M. & Bower, G. (1988). From conditioning to category learning: An adaptive network model. *Journal* of *Experimental Psychology: General*, 117, 227-247.
- Jamieson, D. G., & Morosan, D. E. (1986). Training non-native speech

contrasts in adults: Acquisition of the English δ/θ contrast by francophones. *Perception & Psychophysics*, <u>40</u>, 205-215.

- Jamieson, D. G., & Morosan, D. E. (1989). Training new, nonnative speech contrasts: A comparison of the prototype and perceptual fading techniques. *Canadian Journal of Psychology*, <u>43</u>, 88-96.
- Jamieson, D. G., & Rvachew, S. (1992). Remediating speech production errors with sound identification training. Journal of Speech --Language Pathology and Audiology, <u>16</u>, 201-210.
- Jones, R. S. P., & Eayrs, C. B. (1992). The use of errorless learning procedures in teaching people with a learning disability: A critical review. *Mental Handicap Research, 5,* 204-212.
- Kaernbach, C. (1991). Simple adaptive testing with the weighted up-down method. *Perception & Psychophysics*, <u>49</u>, 227-229.
- Kamin, L. (1969). Predictability, surprise, attention, and conditioning. In R. Church and B. Campbell (Eds.), *Punishment and aversive behavior.* New York: Appleton-Century-Crofts.
- Khan, F., Zhu, X. and Mutlu, B. (2011). How do humans teach: On curriculum learning and teaching dimension. Advances in Neural Information Processing Systems (NIPS) 25.
- Kruschke, J. K. (1992). ALCOVE: An exemplar-based connectionist model of category learning. *Psychological Review*, 99, 22-44.
- Kruschke, J. K. (2005). Learning involves attention. In: G. Houghton (Ed.), Connectionist Models in Cognitive Psychology, Ch. 4, pp. 113-140.

Hove, East Sussex, UK: Psychology Press.

- Lawrence, D. H. The transfer of a discrimination along a continuum. *Journal of Comparative and Physiological Psychology, 45*, 511-516.
- Love, B., & Giguere, G. (2011). Idealized Training in Noisy Situations Improves Generalization. Talked presented at the Annual Meeting of the Psychonomic Society, Seattle, Nov, 2011.
- May, R. B., & MacPherson, D. F. (1971). Size discrimination in children facilitated by changes in task difficulty. *Journal of Comparative and Physiological Psychology*, 7, 453-458.
- McCandliss, B. D., Fiez, J. A., Protopapas, A., Conway, M., & McClelland, J. L. (2002). Success and failure in teaching the [r]-[I] contrast to Japanese adults: Predictions of a Hebbian model of plasticity and stabilization in spoken language perception. *Cognitive, Affective and Behavioral Neuroscience. 2:2.* 89-108.
- McClelland. J. L., Thomas, A.. McCandliss, B. D., & Fiez, J. A. (1999). Understanding failures of learning: Hebbian learning. competition for representational space. and some preliminary experimental data. In J. Reggia, E. Ruppin, & D. Glanzman (Eds.), Brain, behavioral, and cognitive disorders: The neurocomputational perspective (pp. 75-80). Oxford: Elsevier.
- McClelland, J. L., Fiez, J.A., & McCandliss, B. D. (2002). Teaching the /r/-/l/ discrimination to Japanese adults: behavioral and neural aspects. *Physiology & Behavior*, 77, 657-62.

- May, R. B., & McPherson, D. F. (1971). Size discrimination in children facilitated by changes in task difficulty. Journal of Comparative and Physiological Psychology, 75, 453-358.
- Nosofsky, R. M., Palmeri, T. J., & McKinley, S.C. (1994). Rule-plusexception model of classification learning. *Psychological Review*, *101*, 53-79.
- Ploog, B., and Williams, B. A. (1995). Two methods of stimulus fading applied to a simultaneous flicker rate discrimination in pigeons. *Learning and Motivation*, <u>26</u>, 161-182.
- Shepard R.N., Hovland C.I., Jenkins H.M. (1961). Learning and memorization of classifications. *Psychological Monographs*, 75(13, Whole No. 517).
- Smith J.D., & Minda, J.P. (2002). Distinguishing prototype-based and exemplar-based processes in category learning. Journal of Experimental Psychology: Learning Memory and Cognition, 28, 800– 811.

- Strand, S. C., & Morris, R. C. (1986). Discriminations: A comparison of techniques. *Applied Research in Mental Retardation*, 7, 165-181.
- Sutherland, N. S., Mackintosh, N. J., and Mackintosh, J. (1963) Simultaneous discrimination training of Octopus and transfer of discrimination along a continuum. *Journal of Comparative and Physiological Psychology*, *56*, 150-156.
- Temple E., Deutsch G. K., Poldrack R. A., Miller S. L., Tallal P., & Merzenich M. M., (2003). Neural deficits in children with dyslexia ameliorated bv behavioral remediation: evidence from functional MRI. Proceedings of the National Sciences, Academy of 100 (5):2860-2865.
- Terrace, H. S. (1963). Discrimination learning with and without "errors". Journal of the Experimental Analysis of Behavior, 6, 1-27.
- Vapnik, V. N. (1995). The Nature of Statistical Learning Theory, Springer-Verlag.